

## FS300.

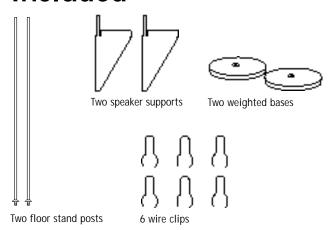
For use with the sat300 in the ESC300 system.

thank you for choosing JBL. For over 50 years, JBL has been involved in every aspect of musical and film recording and reproduction, from live performances to monitoring the recordings you play in your home, car, or office.

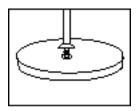
We're confident that the JBL products you have chosen will provide all of the enjoyment you expected – and that when you think about purchasing additional audio equipment for your home, car, or office, you will once again choose JBL.

**JBL Consumer Products** 

## included

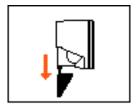


## one. Assembly

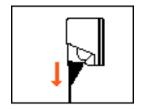


- 1. Insert pole into the hole in the base.
- **2.** Turn pole clockwise until tight.

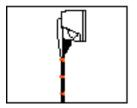
## two. Attach speaker



1. Attach speaker to support.



2. Place support and speaker onto stand.



**3.** Use clips provided to attach speaker wire to the post.



JBL Consumer Products, 80 Crossways Park West, Woodbury, NY 11797 8500 Balboa Boulevard, Northridge, CA 91329 1-800-336-4JBL (4525) (USA only) www.jbl.com

JBL is a registered trademark of JBL, Incorporated. © 1997 JBL, Incorporated. Printed in USA 5/97 Part No. FS3000M